HKUST Hoodie Competition - Accessories Template

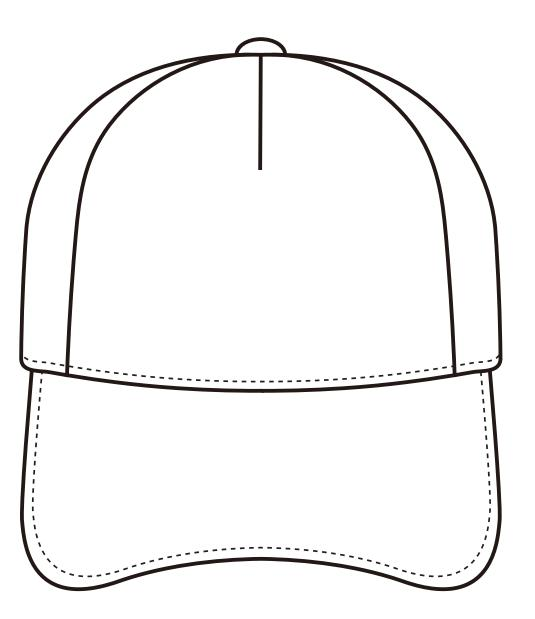
Please select one accessory item to design. You can find the template for each item on the following pages.

(Tick to select one accessory item)	
	Cap (Page 2-5)
	T-Shirt (Page 6-9)
	Tote Bag (Page 10-13)

Front

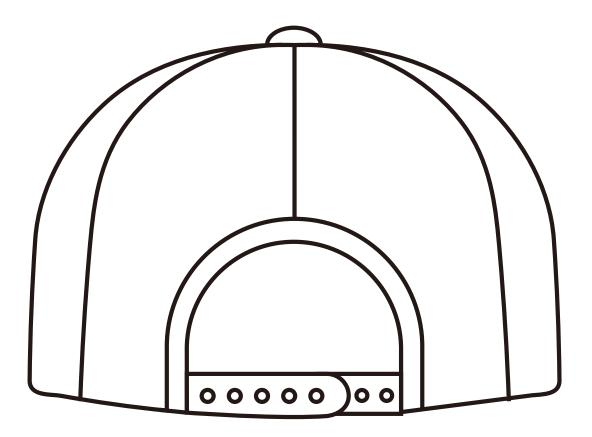
Please draw the overall design for the front of the cap, including the Pantone color codes, the locations of the prints, etc.

You may add up to <u>2 small embroideries</u> (be aware of the limited space of a cap)



Back

Please draw the overall design for the front of the cap, including the Pantone color codes, the locations of the prints, etc.




Embroidery 1

Embroidery 2 (if any)

Front


Please draw the overall design for the front of the t-shirt, including the Pantone color codes, the locations of the prints, etc.

You may add up to <u>2 prints</u> to the front or back, no larger than A3 size.



Back

Please draw the overall design for the front of the t-shirt, including the Pantone color codes, the locations of the prints, etc.



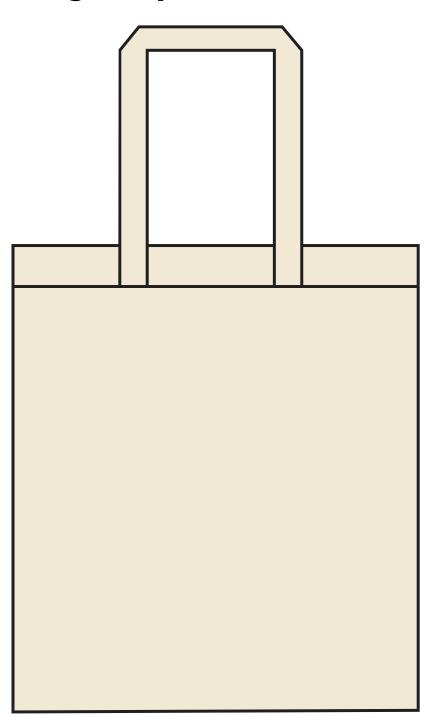
Print 1

Print 2 (if any)

Front

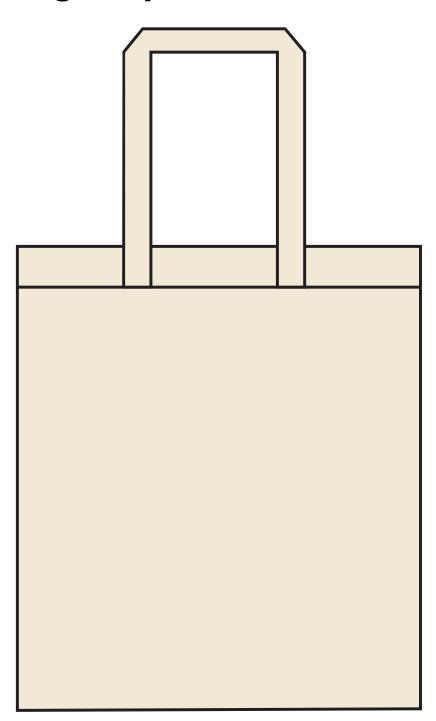
Please draw the overall design for the front of the tote bag, including the Pantone color codes, the locations of the prints, etc.

The size of tote bag: 33cm (W) x 38cm (H) You may add up to <u>2 prints</u> to the front or back, no larger than A4 size.



Back

Please draw the overall design for the back of the tote bag, including the Pantone color codes, the locations of the prints, etc.



Print 1

Print 2 (if any)